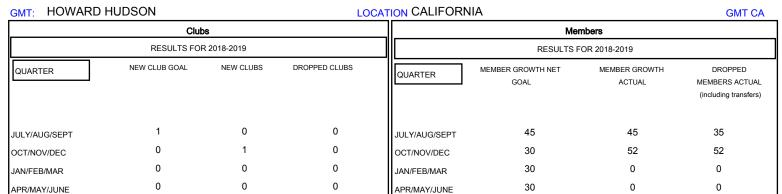
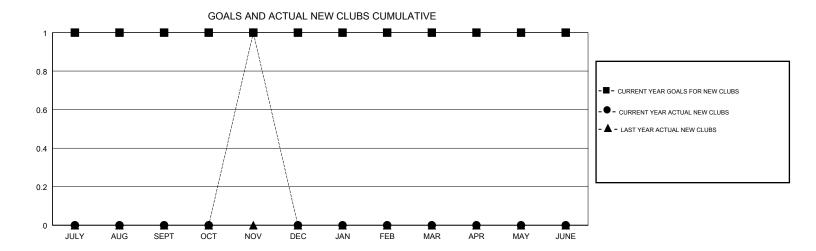


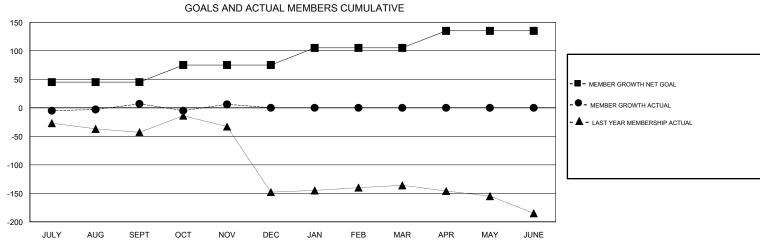
MONTHLY MEMBERSHIP PROGRESS REPORT

District 4 C4

Results as of: 11/30/2018







DROPPED CLUBS: 0 DROPPED MEMBERS		23 CLUBS OF 55 ADDED 1 OR MORE NEW MEMBERS	GENDER DISTRIBUTION MALE 897 (55.10%) FEMALE 731 (44.90%) Women Percentage Fiscal Year Goal: 48%	
DECEASED	5	CLICK HERE FOR CUMULATIVE MEMBERSHIP DATA	TOTAL FAMILY UNIT MEMBERS 2	244
CLUB CANCELLED	0			
OTHER	82		FAMILY MEMBERS PAYING HALF DUES	131
TOTAL	87			